December 2023 WILD KIDS

SEASONAL NATURE EDUCATION FOR KIDS & THEIR GROWN UPS

2023 Wild Memories

Identifying Owl Calls

Wild Mushroom Gift Tags

Rock ID Cards

Name That Wild Mushroom

Ways to Play & Learn in Nature This Month

Seasonal poems, activities, nature journal pages and more!

From the editor

BY ALICIA BAYER

Happy December!

What are you hoping to do in nature this month?

Here in Minnesota, we are mostly done with our foraging season, other than a few things we can forage all year like pine needles for tea and tinder polypore fungus for starting fires.

We still have lots of our foraged goodies in our home, though, and we'll enjoy them all winter. I drink a hot drink every morning that is a mix of all kinds of healthy ingredients and includes dried mushroom powder from mushrooms we foraged. Our kids eat canned pears and applesauce from fruits we picked. I season our dinners with seasonings like wild ramp salt, and use frozen foraged ingredients like wild asparagus in our stir fries. We have jars of dried herbs like elderflowers, chamomile, nettles, mint and lemon balm to make teas with. There is elderberry syrup in the fridge for in case we get sick, and tinctures of hawthorn, dandelion root and motherwort to keep us grown ups healthy, just to name a bit! I love using it all during the cold winter and it helps remember the fun times we had gathering them.

We'll probably do lots of sledding and ice skating soon, once the lakes freeze and we have enough snow. I'm also looking forward to hiking in the woods, feeding the birds, watching meteor showers with lots of blankets and hot drinks, and lots more.

How about you? What wild adventures are you hoping to take soon? I hope you have a wild and wonderful month!



Why is Wild Kids free?

Kids (and their grown ups) need nature., and nature needs us! Our family believes in the importance of sharing & helping each other, and of passing on skills to help our world and each other. As long as we are able, we plan to produce Wild Kids to help do this for families who find it useful.

All materials copyright Alicia Bayer and Wild Kids Magazine. This publication is free for personal use. Please do not redistribute. Contact: alicia.bayer@gmail.com

Alicia

Find past issues and more at www.magicalchildhood.com/wildkids.

Go Wild in December

10 Ways to Learn and Play with Nature this Month

Make up an outdoor workout with fun ways to jump, balance, move, and use your muscles Take a picture at the same time at the same place outside each day and see how things change over the month Make a list of all the fun things you did in nature over the past year & all the plants you grew or foraged (we have a sheet for it in this issue)

Take watercolor painting supplies outside with an index card or tiny paper & try to mix up the exact color of the sky & paint it

Go for a walk and pretend you're an explorer stranded here 100 years ago. How could you use nature around you?

Celebrate the winter solstice on the 21st, when the days start getting longer again (or the summer solstice in the Southern Hemisphere)


> Take our rock ID cards outside & see how many kinds you can collect


Forage for wild potpourri materials to simmer like sprigs of pine, cedar & spruce, juniper & hawthorn berries, & lemon balm Stay up late to watch the Geminid meteor shower (peaking on the 14th)

Gather wild materials like grapevines or pine boughs to make a wreath

OHL CALLS

Owls call to attract mates or claim territory. Learn their calls and you'll know who's nearby!





Remember that owls use lots of different calls for different purposes, so an owl's sounds will sound different if it is greeting another owl, claiming its territory, looking for a mate, or annoyed, for instance. These are the sounds that each type of owl is most known for though.

Rock ID Cards

Here are some printable cards showing what different rocks look like. You can use these cards lots of ways. Here are a few fun ways to use them...

Flash cards:

Print out the cards on card stock, printing on both sides of the paper if your printer allows it (otherwise just print one side, put them back in the printer, and print the backs on them) and cut them out. You can laminate them if you want so they'll last longer. Place them all picture side up or have someone hold them up for you to see, and see if you can name each one.

Matching cards:

Print out two sets of the picture cards on card stock, leaving the backs blank (you don't need to print out the name pages). Cut them out and laminate them if you like to make them last longer. Spread them out on a table with the blank side facing you. Take turns turning over two cards and try to find matches. If you like, write the name of each rock on the photo so you learn the names as you play.

Field ID cards:

Print out the cards as you would for flash cards. Use a hole punch to punch a hole in the top left corner and put them on a key ring so you can take them with you outside and flip through them. If you like, make notes on the name side if you find that rock, noting things like where and when you found it.

Scavenger Hunt Cards:

Take your cards with you to a rocky place and try to find samples of as many of them as possible.

Head to geography.com to learn more about how to ID each type of rock!















Wild Kids Magazine


























Wild Kids Magazine






















Wild Kids Magazine




Wild Mushroom Gift Tags

Color these gift tags with watercolor paint or colored pencils to personalize your gifts



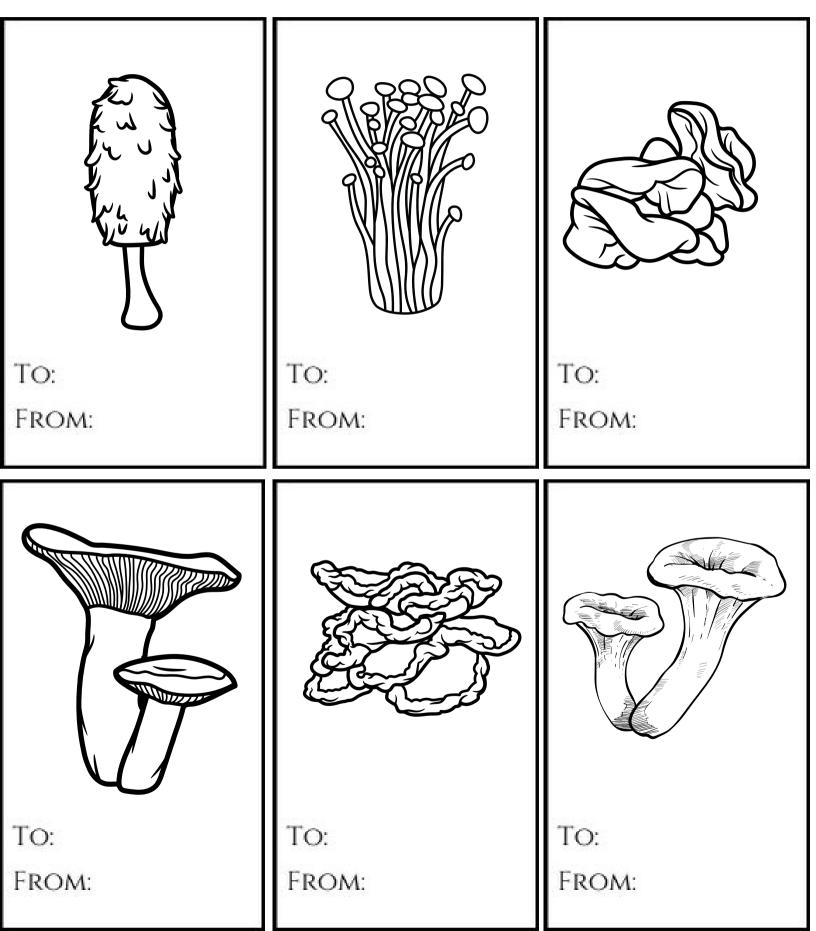
Wild Mushroom Gift Tags

Color these gift tags with watercolor paint or colored pencils to personalize your gifts



Wild Mushroom Gift Tags

Color these gift tags with watercolor paint or colored pencils to personalize your gifts



NAME THAT WILD MUSHROOM

Here are photos of all of the wild mushrooms we learned about in Wild Kids Magazine this year. How many can you identify?


- A Earth star
- B Beefsteak
- C Lobster
- D Black trumpet
- E Crown tip coral
- F Bolete
- G Morel
- H Pheasant back/ dryad's saddle


- I Chanterelle
- J Shaggy mane
- K Wild enoki
- L Oyster
- M Giant puffball
- N Wood ear
- 0 Artist Conk

- P Bird's Nest
- Q Hen of the woods
- R Old man of the woods
- S Chicken of the woods
- T Fishy milkcap
- U Lion's mane
- V Turkey tail









A Few Little Mushroom Poems

Variety



blewitt, gray knight, portobello yellowfoot, lion's mane, cardoncello

giant puffball, false morel penny bun, song rong, chanterelle

hedgehog, reishi, slippery jack beefsteak, oyster, pheasant's back

pom pom, paddy straw, Fungo Porcino thousands of species to get to know

Some are slimy, some delicious some will make you sleep with the fishes.

The Fairy's Retirement

Once there was a fairy who lived in the woods under a mushroom by a wide oak tree. She did all the things that a fairy should And she dreamed of a life by the big blue sea

She helped the worms and she helped the spiders. She helped the flowers and she helped the bees. She helped her mama and she helped her neighbors. She lived a good life and then moved to the sea.


8 Things to Do with a Mushroom

Draw it Dry it Take it home

Slice it Study it Leave it alone




Take a spore print Make it a poem



Poems by Alicia Bayer, Poems from Under a Toadstool Art by Rhiannon Bayer











Birds spotted this month

December Animal List

Mammals, reptiles & other wildlife spotted this month

December Mature Motes

Record any interesting discoveries here -- plants you identify, foods you forage, outdoor activities, cool nature projects, nature books read, or just notes about what it's like outside this week!

Week 1 Observations	Week 2 Observations
Week 3 Observations	Week 4 Observations

MY FORAGING GUIDE FOR:

general sketch of the plant	Close-up sketches of plant parts	
Latin Name		
Where found		
Parts used		
lookalikes & how to positively ID:		
Warnings:		
Foraging record (dates, where found, how it was used)		

My rating for this plant

값값값값값 Wild Kids Magazine



Wild Mushroom ID Answers: POUS QVMH AFDC GBTR EKJL NI

Want to see your stuff in Wild Kids?

We welcome articles, photos, artwork and other submissions from kids and their grown ups. Visit magicalchildhood.com/wildkids to learn more.